


P6M5S™ AND P6MA5S™ 5-VALVE GAS MANIFOLD

5-VALVE GAS MANIFOLD

US PATENT NO.: US 7,225,832 B2

3/8" Bore 5-Valve Gas Style Manifold

The 5-valve roddable manifold features two isolation valves, two equalizer valves and a vent valve in a single body for isolation and calibration of differential pressure transmitters. The manifold bonnets are configured in a signature Radial Pattern™ for easy operation. Additional features of the manifold include a body manufactured from extruded solid bar, robust stems and Phoenix's innovative design which ensures a bubble tight seal in a variety of conditions.



Standard Features

Hydrotested at 150% of rated pressure (shell test) . Nitrogen gas tested to 2000 psi.



Complies with ASME B31.1 & B31.3 shell testing procedures as standard. Ensures structural integrity of valve.

Seat tightness (zero leakage) verified to 110% of rated pressure. Nitrogen gas tested to 2000 psi.



Complies with ASME B31.1 & B31.3 seat testing procedures as standard. Ensures zero leakage at seats for proper calibration.

Packing below stem threads



Prevents corrosion of critical stem threads

Metal body-to-bonnet seals are in compression, not tension



Mitigates risk of stress cracking

Stem threads are rolled, not cut



Higher quality stem for longer service life

Non-rotating tapered tip stem



Extended soft seat life and a reliable soft seat shut off

8 RMS stem finish



Extended packing life

V-Style Teflon™ packing



30-40% less operational torque and less frequent packing adjustments than traditional Teflon™ packed valves.

Pressure component materials sourced from the US, Canada or Europe



Reliable material traceability. MTR's provided with every order for pressure containing components.

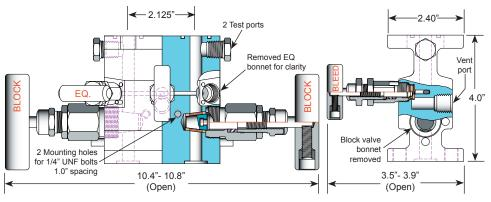




P6M5S™ AND P6MA5S™ 5-Valve Manifold

Technical Specifications

P6M5S Straight Configuration



Specifications:

Type: P6M5S FxF Manifold, Roddable Pattern Rating: Up to 6000 psi @ 100°F

(41370 kPa @ 38°C) Stem: Non-Rotating Taper Tip, Flat Tip

Packing: Viton™ O-ring or Teflon™ Seat: Delrin™, Peek™ or Tefzel™ (for blocks)

Handle: Removable

Bore Size: 3/8" (Primary), 1/8" (EQ., Bleed)

Inlet Connections: 4-Bolt Flange Outlet Connections: 4-Bolt Flange

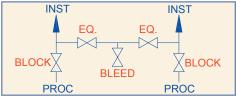
Bonnet Lock: Pin or Plate

Body Stock: 3.625" x 4.0" x 1.7 x 2.4"

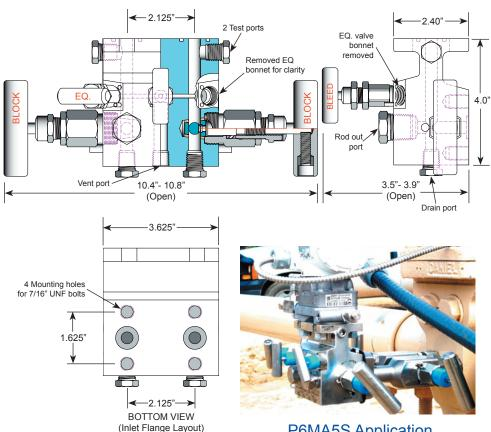
Weight: 7.6 - 7.8 lbs

Special Service: O2 or CL cleaning available*

*Other specifications or services may be available.



P6MA5S 90° Angle Configuration



INST INST ROD ROD PORT PORT BLEED DRAIN DRAIN

Specifications:

Type: P6MA5S Angle FxF Manifold, Roddable Pattern

Rating: Up to 6000 psi @ 100°F (41370 kPa @ 38°C)

Stem: Non-Rotating Taper Tip, Flat Tip

Packing: Viton™ O-ring or Teflon™ Seat: Delrin™, Peek™ or Tefzel™ (for blocks)

Handle: Removable

Bore Size: 3/8" (Primary), 1/8" (EQ., Bleed)

Inlet Connections: 4-Bolt Flange Outlet Connections: 4-Bolt Flange Bonnet Lock: Pin or Plate

Body Stock: 3.625" x 4.0" x 2.4"

Weight: 9.4 - 9.6 lbs

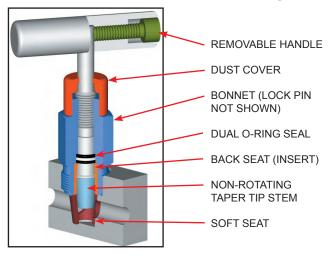
Special Service: O2 or CL cleaning available*

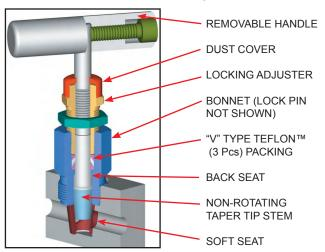
*Other specifications or services may be available.



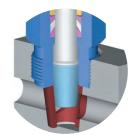
P6M5S™ AND P6MA5S™ 5-Valve Manifold Bonnet, Stem and Seat Characteristics

3/8" Bore O-ring and Packed Bonnet Assembly






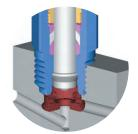
Stem and Seat Configurations




3/8" Bore Non-rotating Packed for Block



3/8" Bore Non-rotating O-ring for Block



1/8" Bore Packed for Equalize and Bleed



1/8" Bore O-ring for Equalize and Bleed

Seal & Seat Temperature Rating

Pre	essure vs. Temperature Chart
	6000 psi (Soft Seat)
	6000 [414] PEEK
ar]	5000 [345]
Pressure in psi [bar]	4000 [276]
re in	3000 [207] DELRIN SEAT
ns	[138]
Pres	1000 SEAT
	0 100 200 300 400
	[-18] [38] [93] [149] [204]
	Temperature in °F [°C]

Code	Description	Min. Temp.	Max. Temp.
А	Aflas™	15°F (-10°C)	400°F (204°C)
V	Viton™	-20°F (-29°C)	400°F (204°C)
Т	Teflon™	-65°F (-54°C)	450°F (232°C)
D	Delrin™	-40°F (-40°C)	200°F (93°C)
Р	Peek™	-40°F (-40°C)	400°F (204°C)
Z	Tefzel™	-300°F (-185°C)	300°F (150°C)

Materials of Construction

Code	SS	SC	CS
Body	ASTM	ASTM	ASTM
	A182	A105	A108
	316SS	CS	CS
Bonnet	ASTM	ASTM	ASTM
	A182	A182	A108
	316SS	316SS	CS
Stem	ASTM	ASTM	ASTM
	A182	A182	A582
	316SS	316SS	303SS
Adjuster	ASTM	ASTM	ASTM
	A582	A582	A108
	303SS	303SS	CS
Insert	ASTM	ASTM	ASTM
	A182	A182	A108
	316SS	316SS	CS
Handle	ASTM	ASTM	ASTM
	A582	A582	A108
	303SS	303SS	CS

Note: Packing material ratings based on manufacturer's specifications. Approximations only. Phoenix does not represent these values as finite. They are provided only as representative values.



P6M5S™ AND P6MA5S™ 5-Valve Manifold Model Numbering System

Phoenix	Orifice Size	Туре	Inlet Size	Inlet Type	Outlet Size	Outlet Type	Material	Packing	Seat	Option Code
Р	6=3/8"	M5S		FL= Flange		FL= Flange	SS=ASTM A182 316/316L	A=Aflas™	D=Delrin™	DI=Dielectric
	MA5S						SC=ASTM A105 CS*	V=Viton™ (FKM)	P=Peek™	OR=Viton™ O-ring Flange Seal
	CS=ASTM A108 CS* T=Teflon™ Z=Tefzel™ See Bolt Options (PTFE) ** See Bolt Options									
EXAMPLE	EXAMPLE: P6MA5SFLFLSSVD = 3/8" Orifice, Angle Manifol, Flange Inlet, Flange Outlet, 316SS Body, Viton™ Packing, Delrin™ Seats, Non-rotating Tapered Tip Stem on Blocks, Flat Tip Stem on Bleed and EQs									

			0 1	 	, I			
Р	6	MA5S	FL	FL	SS	V	D	

^{*}For code applications, A108 CS is unacceptable, A105 CS must be selected for CS valves.

Note: Standard Bolting Options, CS - carbon steel, Gr.8, zinc plated bolts; SS - stainless steel, 18.8 (304SS) bolts.

BOLT OPTIONS		BOLT MATERIAL DESIGNATION				
Application	Description	Length	cs	304 SS	316 SS	
	Bi-planer Design: Rosemount™ 1151, Honeywell™ 900 etc.	1"	Blank: Standard for CS Manifolds	Blank: Standard for SS Manifolds	-S6	
DP TRANSMITTER	Coplaner Design: Rosemount™ 3051, 3095, 2024 with coplaner flange.	2 1/4"	-225CS	-225S4	-225S6	
Flow Computer	ABB Total Flow, Thermo Fisher™ (with Honeywell™ Transducer Module), Barton Scanner, Bristol Teleflow & TeleTrans	1"	Blank: Standard for CS Manifolds	Blank: Standard for SS Manifolds	-S6	
	Fisher™, Flow Automation™ (with Rosemount™ transducer module), Daniel, Dynamic Fluid	2 1/4"	-225CS	-225S4	-225S6	
DP Transmitter with DP to GP Adapter	DP Bi-planer design used in combination with DP to GP Adapter (DPG6S)	2"	-200CS	-200S4	-200S6	
	DP Coplaner design used in combination with DP to	3 1/4"	-325CS	325S4	-325S6	

Note: Manifolds with delectric option add 1/4" to bolt length.

Use with Confidence, Phoenix Precision Products Meet the Following Specifications:

- ASME B31.1 Power Piping
- ASME B31.3 Process Piping
- ASME B16.34 Valves Flanged, Thread, and Welding End
- API 598 Valve Inspection and Testing
- MSS SP-25 Standard Marking Systems for Valves, Fittings and Flange Unions

GP Adapter (DPG6S)

- MSS SP-99 Instrument Valves
- MSS SP-105 Instrument Valves for Code Applications
- NACE MR0175/ISO15156 for all 316SS valves and A105CS body/316SS bonnet (SC-Material Code) when in service with less than 50 PPM of chlorides

For further information please contact:



Phoenix Precision Ltd. 2620 21st Street N.E. Calgary, Alberta T2E 7L3 Phone: (403) 291-3154 Fax: (403) 291-3292

email: phoenix@phoenixprecision.ca www.phoenixprecisionvalves.com

Distributor / Representative:

Phone: +61-3-9872-5822 Fax: +61-3-9872-5129 E-mail: sales@haldatec.com.au Web Site: www.haldatec.com.au

FINAL TIREMSON LID. (PTL) provides the information herein in good failth but makes no representation as to its comprehensiveness or accuracy. The information contained herein is intended only as a guide to PPL products and services. Individuals using information must exercise independent judgment in evaluating product selection and determining product appropriateness for their particular purpose and system requirements. PPL MAKES NO REPRESENTATIONS OR WARRANTIES, EITHER EXPRESS OR IMPLIED, INCLUDING WITHOUT LIMITATION ANY WARRANTIES OF MERCHANTABILITY OR FITNESS FOR A PARTICULAR PURPOSE WITH RESPECT TO THE INFORMATION SET FORTH HEREIN OR THE PRODUCT(S) TO WHICH THE INFORMATION REFERS. ACCORDINGLY, PPL WILL NOT BE RESPONSIBLE FOR DAMAGES (OF ANY KIND OR NATURE, INCLUDING INCIDENTAL, INDIRECT, OR CONSEQUENTIAL DAMAGES) RESULTING FROM THE USE OF OR RELIANCE UPON THIS INFORMATION. Patents and Patents Pending in the U.S. and foreign countries. PPL reserves the right to change product designs and specifications without notice.

DELRIN, TEFZEL, VITON and TEFLON are registered trademarks (hereinafter referred to as TM) of E.I. Du Pont De Nemours and Company Corporation. PEEK is a registered TM of Whitford Wordwide Company and Whitford B.V. KEL-F is a registered TM of M.V. Kellogg Company, GRAFOIL is a registered TM of High Temperature Materials Inc. and Graftech INC. Corporation. AFLAS is a registered TM of Asahi Glass Co. Ltd. Corporation Japan. MONEL and INCONEL are registered TMs of Huntington Alloys Corporation AFLAS Inc. and Section 1. The Asahi Class Co. Ltd. Corporation Japan. MONEL and INCONEL are registered TMs of Huntington Alloys Corporation.

© 2010 by Phoenix Precision Ltd. All rights reserved. Material in this brochure or catalogue may not be reproduced in whole or in part, in any form, without written permission from the publisher.

^{**}For block bonnet only.