

P3N10H™ AND P3NA10H™ NEEDLE VALVE

10,000 PSI NEEDLE VALVE

3/16" Bore 10,000 psi Needle Valve

Phoenix's certified 10,000 psi needle valve is proof tested to 20,000 psi and burst tested to 53,000 psi without yield, as per ASME Section VIII, MSS SP-99 and MSS SP-105. These valves feature packing below the threads, back seating capability, blowout proof stems and large 'T' handles for comfort and easy operation.





Special Features

Proof tested to 20,000 psi, burst tested to 53,000 psi without yeild



Certified 10,000 psi valve rating, CRN No. 0C06740.2

Standard Features

Hydrotested at 150% of rated pressure (shell test). Nitrogen gas tested to 2000 psi.



Complies with ASME B31.1 & B31.3 shell testing procedures as standard. Ensures structural integrity of valve.

Seat tightness (zero leakage) verified to 110% of rated pressure. Nitrogen gas tested to 2000 psi.



Complies with ASME B31.1 & B31.3 seat testing procedures as standard. Ensures zero leakage at seats for proper calibration.

Packing below stem threads



Prevents corrosion of critical stem threads

Metal body-to-bonnet seals are in compression, not tension



Mitigates risk of stress cracking

Stem threads are rolled, not cut



Higher quality stem for longer service life

8 RMS stem finish



Extended packing life

V-Style Teflon™ packing



30-40% less operational torque and less frequent packing adjustments than traditional Teflon™ packed valves

Pressure component materials sourced from the US, Canada or Europe



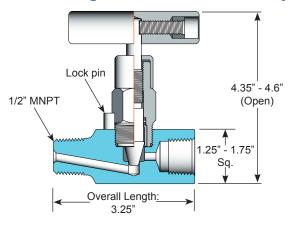
Reliable material traceability. MTR's provided with every order for pressure containing components.





P3N10H™AND P3NA10H™ Needle Valve Technical Specifications

O-Ring Bonnet Assembly



Specifications:

Type: P3N10H Valve, Globe Pattern

Rating: Up to 10,000 psi @ 100°F (68950 kPa @ 38°C) Stem: Needle tip (Standard), Ball tip (Optional) Packing: Vition™, Aflas™ O-ring or Teflon™

Seat: Integral Handle: Removable Bore Size: 3/16"

Inlet Connections: 1/4" to 3/4"NPT, 1" for male only

Outlet Connections: 1/4" to 3/4"NPT

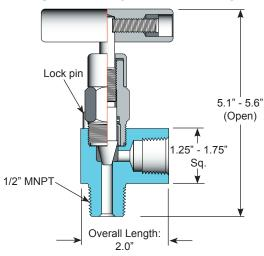
Bonnet Lock: Pin or Plate Body Stock: 1.25" - 1.75" sq

Weight: 1.1 - 3.3 lbs

Special Service: O2 or CL cleaning available*

*Other specifications or services may be available.

Angle Body Assembly



Specifications:

Type: P3NA10H Valve, Globe Pattern

Rating: Up to 10,000 psi @ 100°F (68950 kPa @ 38°C)

Stem: Needle tip (Standard), Ball tip (Optional) Packing: Viton™, Aflas™ O-ring or Teflon™

Seat: Integral Handle: Removable Bore Size: 3/16"

Inlet Connections: 1/4" to 3/4"NPT Outlet Connections: 1/4" to 3/4"NPT

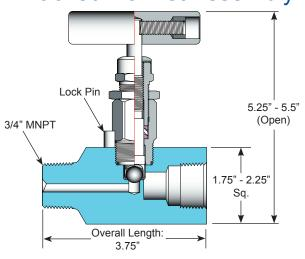
Bonnet Lock: Pin or Plate Body Stock: 2.0" - 2.5" Flat bar

Weight: 1.1 - 2.1 lbs

Special Service: O2 or CL cleaning available*

*Other specifications or services may be available.

Packed Bonnet Assembly



Specifications:

Type: P3N10H Valve, Globe Pattern

Rating: Up to 10,000 psi @ 100°F (68950 kPa @ 38°C)

Stem: Needle tip (Standard), Ball tip (Optional) Packing: Vition™, Aflas™ O-ring or Teflon™

Seat: Integral Handle: Removable Bore Size: 3/16"

Inlet Connections: 1/4" to 1" NPT Outlet Connections: 1/4" to 1" NPT

Bonnet Lock: Pin or Plate Body Stock: 1.75" - 2.25" sq

Weight: 1.1 - 3.9 lbs

Special Service: O2 or CL cleaning available*

*Other specifications or services may be available.



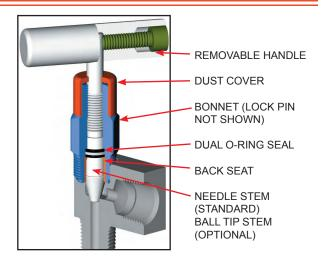
P3N10H™AND P3NA10H™ Needle Valve Bonnet, Stem and Seat Characteristics

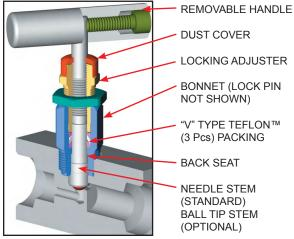
O-Ring Bonnet Assembly

Standard Materials							
Valve	Body	Bonnet	Stem	Ball	Packing		
CS	ASTM A108CS	ASTM A108CS	ASTM A582 303SS	SEE OPTION CODES	Dual Viton™ O-ring with Teflon™ backup ring		
SC	ASTM A105CS	ASTM A182 316SS	ASTM A182 316SS	ON PAGE 4			
316SS	ASTM A182 316SS	ASTM A182 316SS	ASTM A182 316SS				



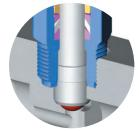
Standard Materials							
Valve	Body	Bonnet	Stem	Ball	Packing		
CS	ASTM A108CS	ASTM A108CS	ASTM A582 303SS	SEE OPTION CODES	Teflon™		
SC	ASTM A105CS	ASTM A182 316SS	ASTM A182 316SS	ON PAGE 4			
316SS	ASTM A182 316SS	ASTM A182 316SS	ASTM A182 316SS				





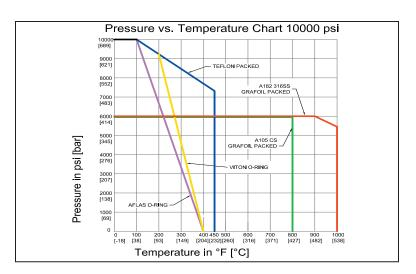
Stem and Seat Configurations





Needle Tip (Standard)

Ball Tip (Optional)



Note: Body material specifications based on ASME B16.34 - 2009. Packing material ratings based on manufacturer's specifications. Approximations only. Phoenix does not represent these values as finite. They are provided only as representative values.



P3N10H™AND P3NA10H™ Needle Valve Model Numbering System

Phoenix	Orifice Size	Туре	Inlet Size	Inlet Type	Outlet Size	Outlet Type	Material	Packing	Seat	Stem Tip
Р	3=3/16"	N10H	4=1/4"	F=FNPT	4=1/4"	F=FNPT	SS=ASTM A182 316/316L	A=Aflas™	Integral (leave blank)	Needle Tip Standard (leave blank)
		NL10H**	6=3/8"	M=MNPT	6=3/8"	M=MNPT	SC=ASTM A105 CS*	V=Viton™ (FKM)		B=316SS Ball Tip
		NXL10H**	8=1/2"		8=1/2"		CS=ASTM A108 CS*	T=Teflon™ (PTFE)		BC=Ceramic Ball Tip
		NA10H= Angle Body	12=3/4"		12=3/4"		C5=ASTM A350 LF2			BM=Monel™ Ball Tip
		N10HD= Heay Duty	16=1"		16=1"		N4=Monel™ 400			
							N6=InconeI™ 625			
							N8=InconeI™ 825			
							N2=Hastelloy™ C276			
EXAMPLI	E: P3N10I	H8M8FCSV =		3/16" Orifice, N Seat, Needle Ti		MNPT Inlet, 1/2	2" FNPT Outlet, A1	08 CS Body, F	KM Packin	g,

Option Codes	Description		
LB	Bonnet Lock		
CC	Chlorine Clean		
ОС	Oxygen Clean		
TG	SS Tag		
SGI	Sour Gas ISO NACE Latest Rev.		
N4	Monel [™] 400 Stem		
N5	Monel [™] 500 Stem		
N6	Inconel [™] 625 Stem		
N8	Inconel [™] 825 Stem		
N2	Hastelloy™ C276 Stem		

Note: This model is available in Grafoil™ packing at a 6000 psi rating.

Use with Confidence, Phoenix Precision Products Meet the Following Specifications:

- ASME B31.1 Power Piping
- ASME B31.3 Process Piping
- ASME B16.34 Valves Flanged, Thread, and Welding End
- API 598 Valve Inspection and Testing
- MSS SP-25 Standard Marking Systems for Valves, Fittings and Flange Unions
- MSS SP-99 Instrument Valves
- MSS SP-105 Instrument Valves for Code Applications
- NACE MR0175/ISO15156 for all 316SS valves and A105CS body/316SS bonnet (SC-Material Code) when in service with less than 50 PPM of chlorides

For further information please contact:



Phoenix Precision Ltd. 2620 21st Street N.E. Calgary, Alberta T2E 7L3 Phone:(403) 291-3154 Fax: (403) 291-3292

email: phoenix@phoenixprecision.ca www.phoenixprecisionvalves.com

Seal and Seat Material Temperature Rating

Code	Description	MIN. TEMP	MAX. TEMP
Α	Aflas™	15°F (-10°C)	400°F (204°C)
V	Viton™	-20°F (-29°C)	400°F (204°C)
Т	Teflon™	-65°F (-54°C)	450°F (232°C)

Distributor / Representative:

Phoenix Precision Ltd. (PPL) provides the information herein in good faith but makes no representation as to its comprehensiveness or accuracy. The information contained herein is intended only as a guide to PPL products and services. Individuals using information must exercise independent judgment in evaluating product selection and determining product appropriateness for their particular purpose and system requirements. PPL MAKES NO REPRESENTATIONS OR WARRANTIES, EITHER EXPRESS OR IMPLIED, INCLUDING WITHOUT LIMITATION ANY WARRANTIES OF MERCHANTABILITY OR FITHERESS FOR A PARTICULAR PURPOSE WITH RESPECT TO THE INFORMATION SET FORTH HEREIN OR THE PRODUCT(S) TO WHIGH THE INFORMATION REFERS. ACCORDINGLY, PPL WILL NOT BE RESPONSIBLE FOR DAMAGES (OF ANY KIND OR NATURE, INCLUDING INCIDENTAL, INDIRECT, OR CONSEQUENTIAL DAMAGES) RESULTING FROM THE USE OF OR RELIANCE UPON THIS INFORMATION. Patents and Patents Pending in the U.S. and foreign countries. PPL reserves the right to change product designs and specifications without notice.

DELRIN, TEFZEL, VITON and TEFLON are registered trademarks (hereinafter referred to as TM) of E.I. Du Pont De Nemours and Company Corporation. PEEK is a registered TM of Whitford Wordwide Company and Whitford B.V. KEL-F is a registered TM of M.W. Kellogg Company, GRAFOIL is a registered TM of High Temperature Materials Inc. and Graftech INC. Corporation. AFLAS is a registered TM of Asahi Glass Co. Ltd. Corporation Japan. MONEL and INCONEL are registered TMs of Huntington Alloys Corporation. HASTELLOY is a registered TM of Haynes International, Inc.

© 2010 by Phoenix Precision Ltd. All rights reserved. Material in this brochure or catalogue may not be reproduced in whole or in part, in any form, without written permission from the publisher.

^{*}For code applications, A108 CS is unacceptable, A105 CS must be selected for CS valves.

^{**}NL10H for extended length valve body, NXL10H for extra extended length valve body, consult Phoenix Precision for details.